



A Christian Minority Educational Institution under Section 2(g) of NCMEI Act, 2004



1.4.1 FEEDBACK SYSTEM

ALUMNI FEEDBACK ANALYSIS

ACADEMIC YEAR 2019-2020

sxcjpr.edu.in

1

Nevta-Mahapura Road, Near Nevta Dam, Tehsil Sanganer, Jaipur-302029, Rajasthan



+91 9828726366 info@sxcjpr.edu.in



St. Xavier's College, Jaipur

Affiliated to University of Rajasthan, Jaipur Approved under Section 2(f) and 12(B) of UGC Act, 1956



GRADUATE ATTRIBUTES - ALUMNI FEEDBACK Assessment of Attainment of POs and COs

Analysis Report 2019-20

The Graduate Attributes Feedback is collected from the students who have graduated and are now part of the Alumni of the college. Evaluating the effectiveness of our programs (POs) and courses offered (COs) is a pivotal aspect of our institution's performance indicators. Each department is meticulously adhering to the institutional-level POs and COs of the courses that are featured on our college website. The institution tries to fulfil POs and COs through the introduction of specialized certificates and value-added courses, tailored to meet industry demands and employability.

SUMMARY

Table 1 Summary of feedback on graduate attribute

Parameters	Exceptionally Improved	Improved	No change
1. Do you think your subject knowledge increased during graduation?	36%	64%	0%
2. Did your reading habits improve during graduation?	9%	64%	27%
3. Did your technical skills improve during graduation?	18%	36%	45%
4. Did your participation in extracurricular activities help you to develop skills/ create better networking/ interpersonal relationships in college?	64%	27%	9%
5. Do you believe that you imbibed qualities to improve your character in college?	64%	36%	0%
6. Did participation in college activities improve your confidence?	62%	38%	0%
7. Did your level of social commitment improve due to participation in socially driven activities?	45%	36%	18%
8. Did you make friends that led to better career connections in life?	36%	27%	36%
9. Do you think that this degree improved your employability skills?	27%	64%	9%





The graphs presented from Figure 1 to Figure 9 depict students' feedback regarding the curriculum based on specific questions outlined in Table 1 which summarizes the responses in percentage. The feedback gathered from alumni (using the questions below), regarding the current curriculum, unveils the following findings that warrant visual representation.

Figure 1 depicts the response to the question: 'Do you think your subject knowledge increased during graduation?' Among the students from different streams gave a response of 36% exceptionally improved and a very low level of the students no change, that is 0%.

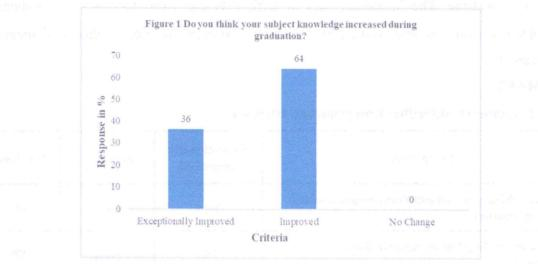


Figure 2 depicts the response to the question: 'Did your reading habits improve during graduation?' Among the students from different streams gave a response of 9% exceptionally improved and a very low level of the students no change, that is 27%.

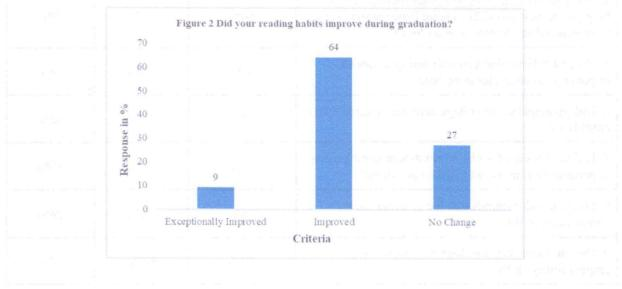






Figure 3 depicts the response to the question: 'Did your technical skills improve during graduation?' Among the students from different streams gave a response of 19% exceptionally improved and a very low level of the students no change, that is 45%.

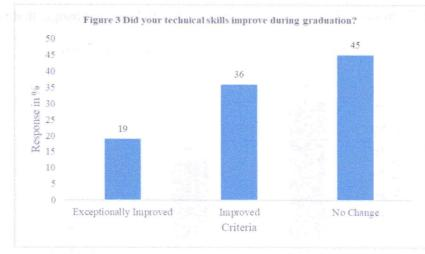
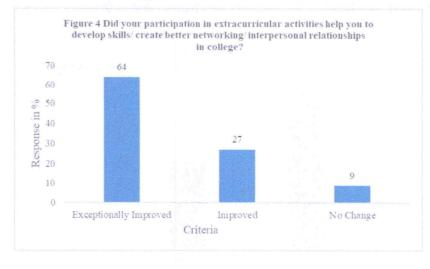


Figure 4 depicts the response to the question: 'Did your participation in extracurricular activities help you to develop skills/ create better networking/ interpersonal relationships in college?' Among the students from different streams gave a response of 64% exceptionally improved and a very low level of the students no change, that is 9%.






Figure 5 depicts the response to the question: 'Do you believe that you imbibed qualities to improve your character in college?' Among the students from different streams gave a response of 64% exceptionally improved and a very low level of the students no change, that is 0%.

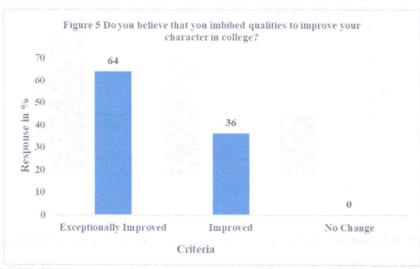


Figure 6 depicts the response to the question: 'Did participation in college activities improve your confidence?' Among the students from different streams gave a response of 62% exceptionally improved and a very low level of the students no change, that is 0%.

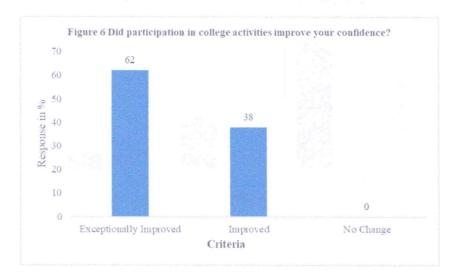






Figure 7 depicts the response to the question: 'Did your level of social commitment improve due to participation in socially driven activities?' Among the students from different streams gave a response of 45% exceptionally improved and a very low level of the students no change, that is 19%.

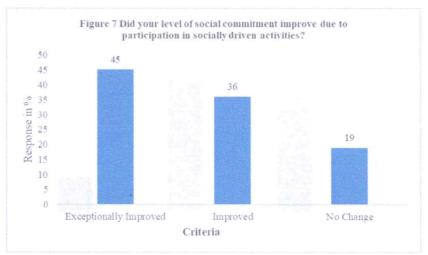


Figure 8 depicts the response to the question: 'Did you make friends that led to better career connections in life?' Among the students from different streams gave a response of 37% exceptionally improved and a very low level of the students no change, that is 36%.

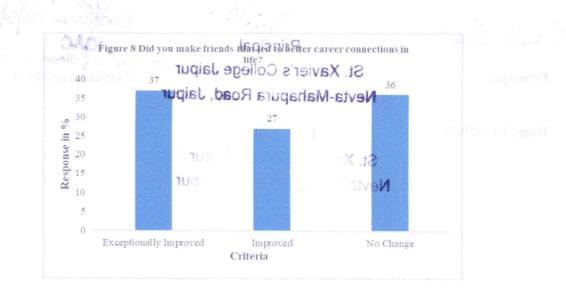
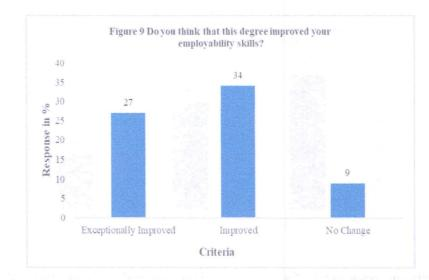






Figure 9 depicts the response to the question: 'Do you think that this degree improved your employability skills?' Among the students from different streams gave a response of 27% exceptionally improved and a very low level of the students no change, that is 9%.



Sharla Ra

Principal St. Xavie**Principa**ge Hathro, Fort Road, Jaipur

Date: 16/3/2020

Principal

St. Xavier's College Jaipur St. Nevta-Mahapura Road, Jaipur

Principal . St. Xavier's College Jaipur Nevta-Mahapina Root Jaipur

St. Xavier's College, Jaipur Coordinator, IQAC